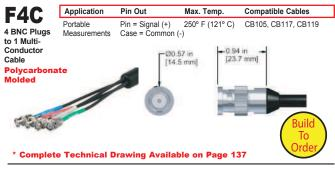
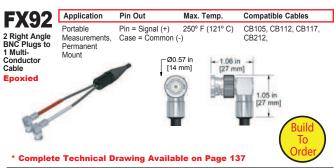
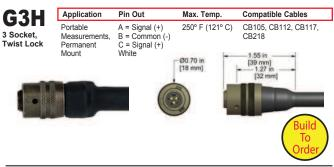


Factory Installed Cable Connectors
















G4H1	Application	Pin Out	Max. Temp.	Compatible Cables
4 Socket, Twist Lock	Portable Measurements, Permanent Mount	A = Ch. 1 (+) B = Ch. 2 (+) C = Ch. 3 (+) D = Common (-)	250° F (121° C)	CB105, CB117, CB218 1.55 in [39 mm] 1.27 in [32 mm]
				Build To Order

