Actual

 ϵ

Product

Size Shown

Low & High Frequency Accelerometer, Side Exit Connector, 250 mV/g

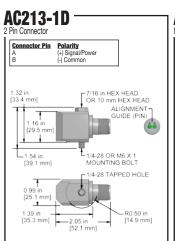
Product Features

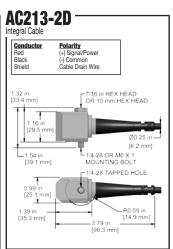
Designed for low speed Rotors, Wind Turbine Main Bearings, and Gear Box Inputs, but can also be used for High Frequency Detection.

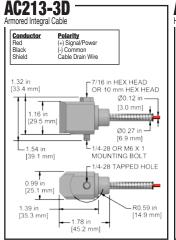
Can be used with any application that requires low and high frequency measurements.

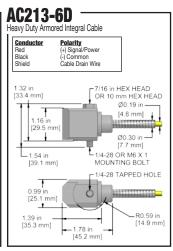
AC213-1D SN:1000

- 250 mV/g Sensitivity, ±10% Sensitivity
- 0.2 Hz for Low Frequency Measurements
- 8,000 Hz for High Frequency Detection





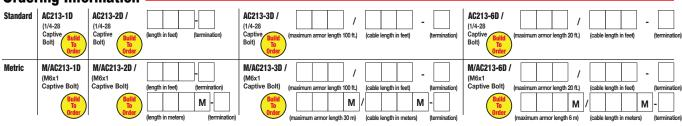




Specifications	Standard	Metric
Part Number	AC213	M/AC213
Sensitivity (±10%)	250 mV/g	
Frequency Response (±3dB) Frequency Response (±10%)	12-480,000 CPM 36-180,000 CPM	0,2-8000 Hz 0,6-3000 Hz
Dynamic Range	± 30 g, peak	
Electrical		
Settling Time	<2 Seconds	
Voltage Source (IEPE)	18-30 VDC	
Constant Current Excitation	2-10 mA	
Spectral Noise @ 10 Hz	2.0 μg/√Hz	
Spectral Noise @ 100 Hz	0.52 μg/√Hz	
Spectral Noise @ 1000 Hz	0.12 μg/√Hz	
Output Impedance	<100 ohm	
Bias Output Voltage	10-14 VDC	
Case Isolation	>10 ⁸ ohm	

Specifications	Standard	Metric
<u>Environmental</u>		
Temperature Range	-58 to 250°F	-50 to 121°C
Maximum Shock Protection	5,000 g, peak	
Electromagnetic Sensitivity	CE	
Sealing	Welded, Hermetic	
<u>Physical</u>		
Sensing Element	PZT Ceramic	
Sensing Structure	Shear Mode	
Weight	5.7 oz	162 grams
Case Material	316L Stainless Steel	
Mounting	1/4-28	
Connector (non-integral)	2 Pin MIL-C-5015	
Resonant Frequency	1,080,000 CPM	18000 Hz
Mounting Torque	2 to 5 ft. lbs.	2,7 to 6,8 Nm
Mounting Hardware	1/4-28 Captive Bolt	M6x1 Captive Bolt
Calibration Certificate	CA10	

Ordering Information



Cable Terminations: E, EX F, FX L

